# School Quality Report

WARD


## César Chávez PCS for Public Policy - Parkside Middle School

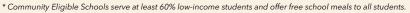
3701 Hayes Street NE Washington, DC 20019 202-398-2230 www.chavezschools.org

#### School Profile (2016-17)



#### Student Demographics (2015-16)





#### A Note from the School

DC Public Charter School Board School Quality Report © 2016

César Chávez PCS for Public Policy provides a high-quality public school option for students residing in the District of Columbia. Chávez Schools prepare students for success in competitive colleges and empower scholars to use public policy to create a more just, free, and equal world. At Chávez Schools, we are committed to continual improvement of the school design, innovation of practice, pushing the boundaries of teaching and learning. Our goal is to graduate students who are creative, innovative, entrepreneurial, and ready for the 21st-century workforce. With campus locations in the Capitol Hill, Columbia Heights, and Parkside communities, Chávez Schools currently serve over 1,400 students in grades 6-12.

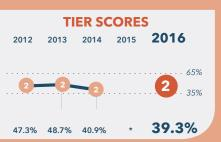
### Tier Explanations



For schools serving grades PK-12, DC PCSB uses the Performance Management Framework (PMF) to assess school-wide academic performance. Schools are rated by tiers: Tier 1 schools meet standards of high performance; Tier 2 schools fall short of high performance standards but meet minimum overall performance standards; and Tier 3 schools fall significantly short of high performance standards, showing inadequate performance.

\* Due to the change in the state assessment, scores and tiers were not displayed in 2014-15.

#### DC PUBLIC CHARTER SCHOOL BOARD



### César Chávez PCS for Public Policy - Parkside Middle School

2016 School Quality Report

(2015-16) Grades Measured: 6-8	KEY 0 Floor	Score Target	100	Points Earned out of Points Possible	Percent of Possible Points
Student Progress (40 points): Academic Improvement Over Time					
Growth on the state assessment in English Language Arts	0 30	<b>49.9</b> <b>70</b>	100	<b>10.0</b> out of <b>20.0</b>	50.0%
Growth on the state assessment in mathematics	0 30	43.5	100	6.8 out of 20.0	34.0%
Student Achievement (30 points): Approaching, Meeting, or Exceeding College and Career Ready Standards					
PARCC: English Language Arts Approaching College and Career Ready and Above	<b>36.5</b> 0		100	<b>3.3</b> out of <b>9.0</b>	36.7%
College and Career Ready	(13.5) 0	56.1	100	<b>1.4</b> out of <b>6.0</b>	23.3%
PARCC: Mathematics Approaching College and Career Ready and Above	23.3 0		100	<b>2.1</b> out of <b>9.0</b>	23.3%
College and Career Ready	6.5	63.2	100	<b>0.6</b> out of <b>6.0</b>	10.0%
Gateway (10 points): Outcomes in Key Subjects that Predict Future Educational Success (returning students)					
<b>3rd Grade English Language Arts</b> College and Career Ready	0	63.5		<b>0.0</b> out of <b>0.0</b>	N/A
8th Grade Mathematics College and Career Ready	<b>2.7</b>	67.5	100	<b>0.4</b> out of <b>10.0</b>	4.0%
School Environment (20 points): Predicto	ors of Future Student P	rogress and Achie	vement		
Attendance In-seat attendance	0		92.0 85 95	7.0 out of 10.0	70.0%
<b>Re-enrollment</b> Percent of students eligible to re-enroll	0	67	6.3 92	7.7 out of 10.0	77.0%
TOTAL SCORE	TIER 2			<b>39.3</b> out of <b>100</b>	39.3%