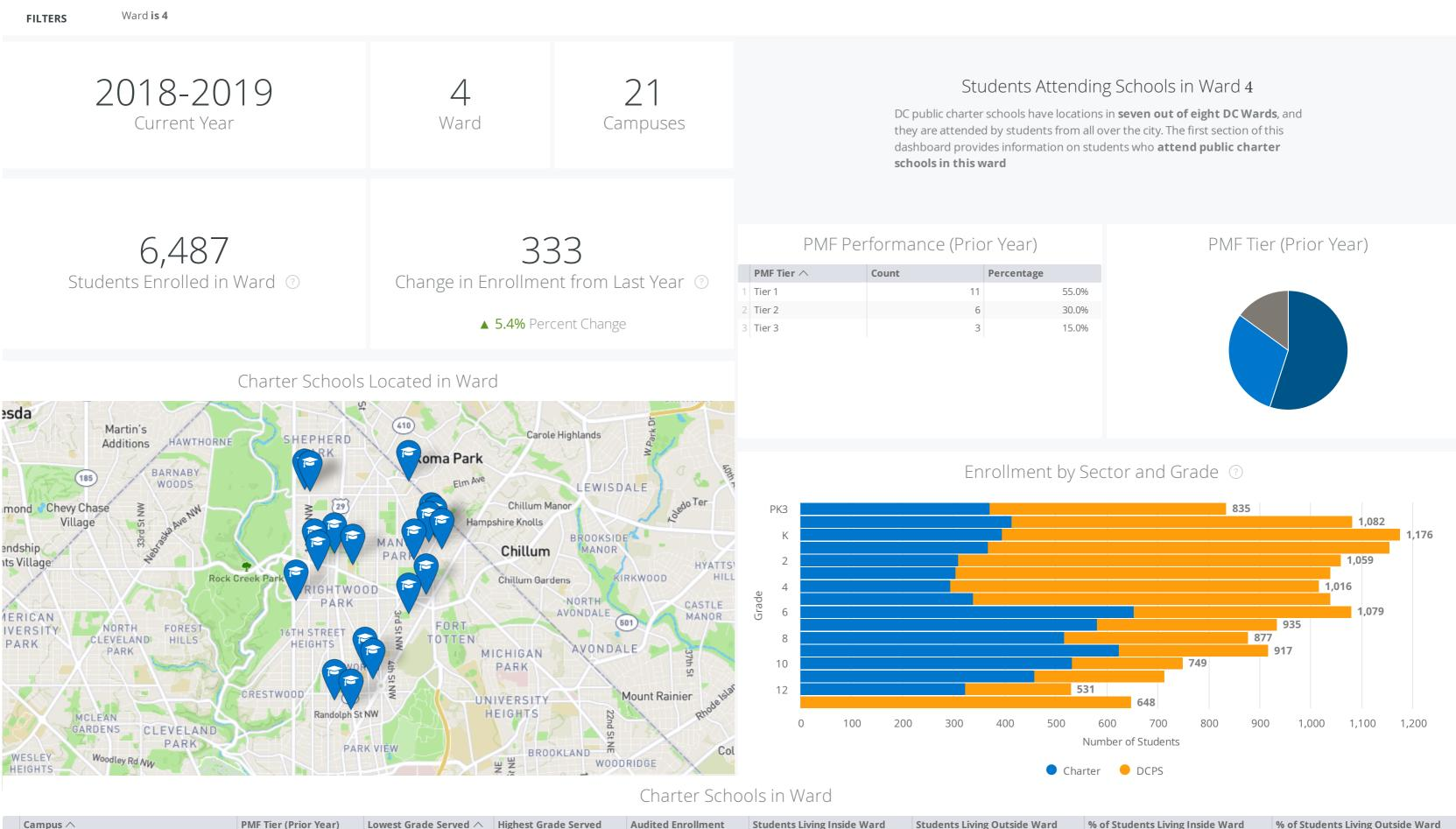
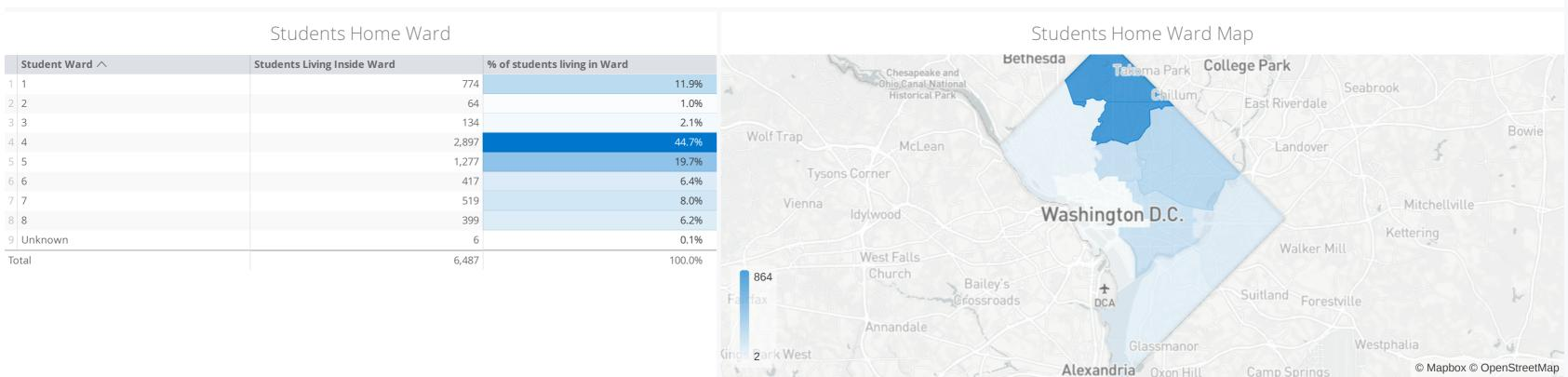
## Ward 4 Factsheet

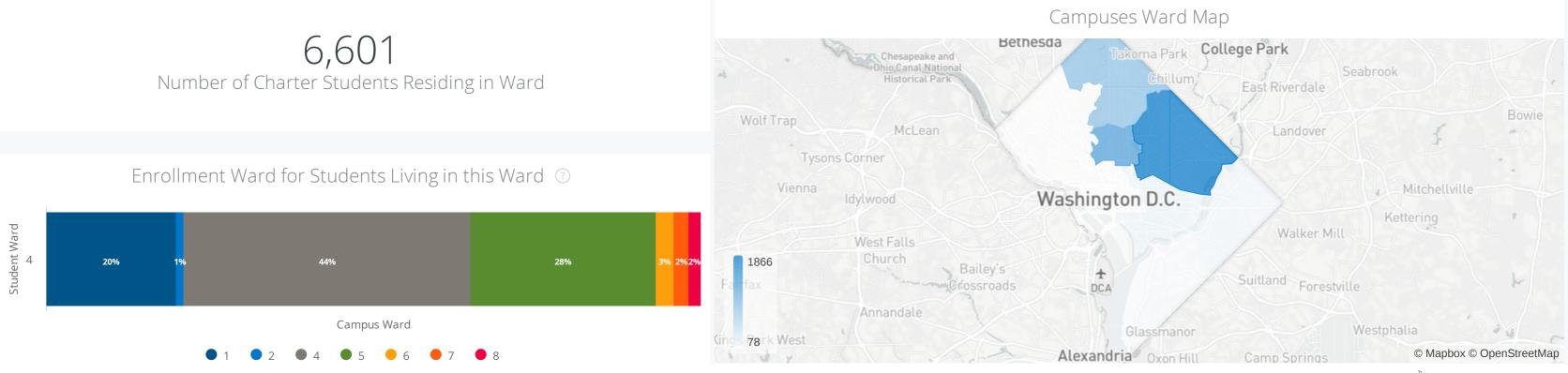


Campus 🔨	PMF Tier (Prior Year)	Lowest Grade Served $\wedge$	Highest Grade Served	Audited Enrollment	Students Living Inside Ward	Students Living Outside Ward	% of Students Living Inside Ward	% of Students Living Outside Ward
1 Breakthrough Montessori PCS	Tier 3	PK3	1	183	90	93	49.2%	50.8%
2 Capital City PCS - High School	Tier 1	9	12	335	166	169	49.6%	50.4%
3 Capital City PCS - Lower School	Tier 1	PK3	4	323	191	132	59.1%	40.9%
4 Capital City PCS - Middle School	Tier 2	5	8	335	170	165	50.7%	49.3%
5 Center City PCS - Brightwood	Tier 1	PK3	8	258	237	21	91.9%	8.1%
6 Center City PCS - Petworth …	Tier 1	PK3	8	250	147	103	58.8%	41.2%
7 District of Columbia International School	Tier 1	6	8	687	245	442	35.7%	64.3%
8 District of Columbia International School	Tier 1	9	11	374	119	255	31.8%	68.2%
9 E.L. Haynes PCS - Elementary School 🚥	Tier 1	PK3	4	350	189	161	54.0%	46.0%
10 E.L. Haynes PCS - High School	Tier 1	9	12	436	218	218	50.0%	50.0%
11 Friendship PCS - Online Academy	Tier 2	К	8	191	21	170	11.0%	89.0%
12 Hope Community PCS - Lamond	Tier 2	PK3	5	276	127	149	46.0%	54.0%
13 Ideal Academy PCS	Tier 3	PK3	8	249	64	185	25.7%	74.3%
14 Latin American Montessori Bilingual PCS	Tier 1	PK3	5	476	230	246	48.3%	51.7%
15 Paul PCS - International High School	Tier 2	9	12	466	243	223	52.1%	47.9%
16 Paul PCS - Middle School 🚥	Tier 3	6	8	262	130	132	49.6%	50.4%
17 Roots PCS ····	Tier 2	PK3	5	109	30	79	27.5%	72.5%
18 Sela PCS ····	Tier 2	PK3	5	229	90	139	39.3%	60.7%
19 Washington Latin PCS - Middle School	Tier 1	5	8	370	104	266	28.1%	71.9%
20 Washington Latin PCS - Upper School	Tier 1	9	12	328	86	242	26.2%	73.8%
Total				6,487	2,897	3,590	44.7%	55.3%



## Public Charter School Students Residing in this Ward

The table and chart in the second section contain information on students residing in this ward. They may not attend the charter schools in their home ward.



Generated by looker on March 19, 2019 at 1:52pm EDT