FILTERS Ward is 6

2018-2019 Current Year 6 Ward 16 Campuses

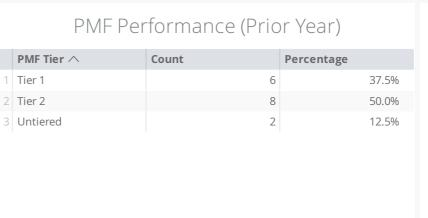
Students Attending Schools in Ward 6

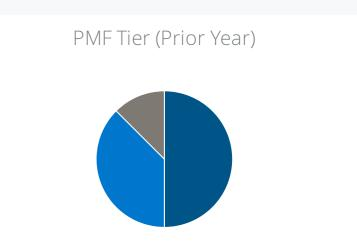
DC public charter schools have locations in **seven out of eight DC Wards**, and they are attended by students from all over the city. The first section of this dashboard provides information on students who **attend public charter schools in this ward**

4,223
Students Enrolled in Ward ③

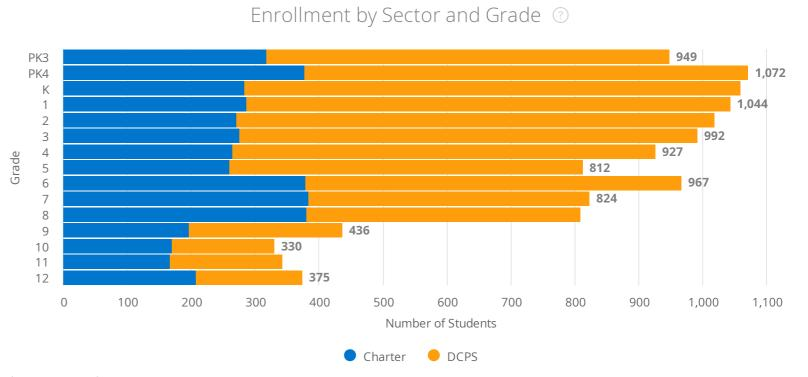
 $32 \\ \text{Change in Enrollment from Last Year } \circlearrowleft$

▲ 0.8% Percent Change






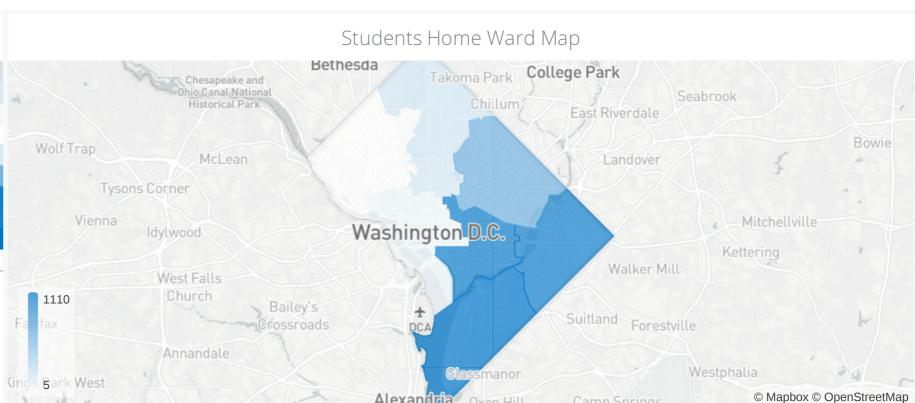




Charter Schools in Ward

Campus ^	PMF Tier (Prior Year)	Lowest Grade Served \wedge	Highest Grade Served	Audited Enrollment	Students Living Inside Ward	Students Living Outside Ward	% of Students Living Inside Ward	% of Students Living Outside Ward
1 AppleTree Early Learning Center PCS - Lincoln Park	Tier 1	PK3	PK4	60	39	21	65.0%	35.0%
2 AppleTree Early Learning Center PCS - Southwest	Tier 1	PK3	PK4	97	43	54	44.3%	55.7%
3 Center City PCS - Capitol Hill	Tier 2	PK3	8	262	54	208	20.6%	79.4%
4 Center City PCS - Shaw	Tier 2	PK4	8	230	84	146	36.5%	63.5%
5 Cesar Chavez PCS for Public Policy - Capitol Hill	Tier 2	9	12	238	37	201	15.5%	84.5%
6 Eagle Academy PCS - Capitol Riverfront	Tier 2	PK3	3	156	54	102	34.6%	65.4%
7 Friendship PCS - Chamberlain Elementary	Tier 1	PK3	3	368	83	285	22.6%	77.4%
8 Friendship PCS - Chamberlain Middle	Tier 2	4	8	314	61	253	19.4%	80.6%
9 Kingsman Academy PCS	Untiered	6	12	281	45	236	16.0%	84.0%
10 KIPP DC - Grow Academy PCS ···	Tier 1	PK3	K	318	87	231	27.4%	72.6%
11 KIPP DC - Lead Academy PCS ···	Tier 1	1	4	400	102	298	25.5%	74.5%
12 KIPP DC - WILL Academy PCS	Tier 2	5	8	328	82	246	25.0%	75.0%
13 Monument Academy PCS	Untiered	5	8	128	19	109	14.8%	85.2%
14 Richard Wright PCS for Journalism and Media Arts	Tier 2	8	12	299	58	241	19.4%	80.6%
15 Two Rivers PCS - 4th Street ···	Tier 1	PK3	8	528	139	389	26.3%	73.7%
16 Washington Global PCS	Tier 2	6	8	216	58	158	26.9%	73.1%
Total				4,223	1,045	3,178	24.7%	75.3%





Public Charter School Students Residing in this Ward

The table and chart in the second section contain information on **students residing in this ward**. They may not attend the charter schools in their home ward.

