

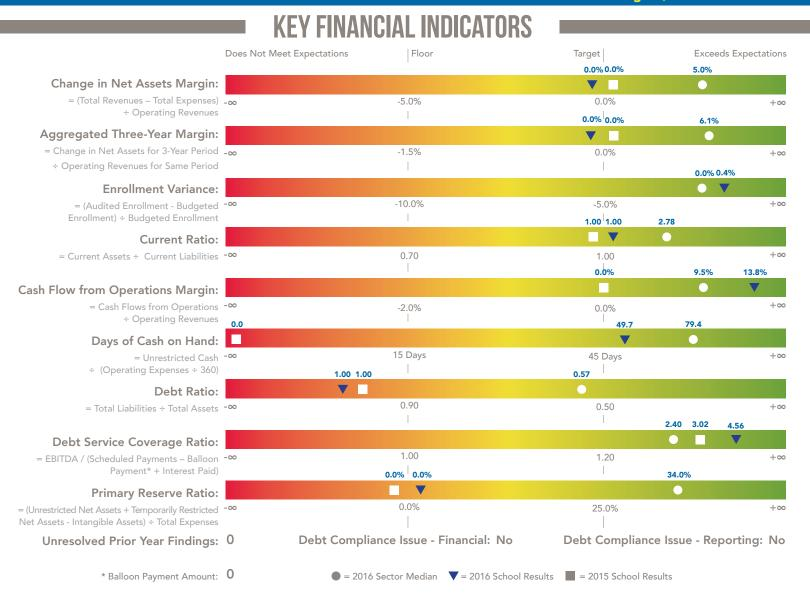
ST. COLETTA SPECIAL EDUCATION PCS

FY2016 Financial Report Card


Opened: 2006 - 2007

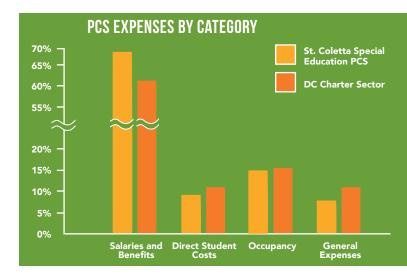
Audited Enrollment: 251

Operates with a
Management Organization:
Saint Coletta of Greater
Washington, Inc.









ST. COLETTA SPECIAL EDUCATION PCS

FY2016 Financial Report Card

FINANCIAL POSITION

	2016	2015
Total Assets	\$3,299,094	\$837,746
Current Assets	\$3,299,094	\$837,746
Total Liabilities	\$3,299,094	\$837,746
Current Liabilities	\$3,299,094	\$837,746
Net Asset Position	\$ -	\$ -

FINANCIAL ACTIVITIES

	2016	2015
Revenues and Support	\$17,261,166	\$17,261,166
Expenses	\$17,261,166	\$17,261,166
Non-operating Revenues (Expenses)	\$ -	\$-
Surplus (Deficit)	\$-	\$-

Alinit finnings

AUDIT I INDINO	2016	2015
Qualified/Modified/Adverse Opinion on the Financial Statements	No	No
Material Weakness in Internal Control over Financial Reporting (GAS)	No	No
Non-compliance Material to the Financial Statements (GAS)	No	No
Modified Opinion on Major Federal Award Programs (Uniform Guidance)	No	No
Material Weaknesses in the Internal Control over Compliance with Major Federal Programs (Uniform Guidance)	No	No
Findings and Questioned Costs	0	0
Going-Concern Issue	No	No

REVENUES/EXPENSES PER STUDENT

	2016	2015	2016 Sector Median
DC Funding per Student	\$54,899	\$57,065	\$17,657
Philanthropic Funding per Student	\$ -	\$ -	\$581
Total Revenues per Student	\$68,770	\$68,497	\$20,775
Expenses per Student	\$68,770	\$68,497	\$19,644

PCSB OBSERVATIONS

RELATED PARTY TRANSACTIONS:

See the following page for information about the School's relationship with St. Coletta of Greater Washington.

OTHER:

The School has a memorandum of understanding (MOU) with the DC Board of Education to fund the School operating costs in excess of the per pupil allocation and facility allowance funding. This MOU was entered into as a result of the intensive special education services offered at the School. In 2016, the School received \$2.7M in supplemental funding.

School Name	FY16 Revenues	FY16 Operating Result
St. Coletta Special Education PCS	\$17,261,166	\$-
Management Organization ("MO") / Related Party ("RP")	MO/RP Tax Status	Most Recent Public Financials
Saint Coletta of Greater Washington, Inc.	Non-Profit	https://dcpcsb.egnyte.com/ dl/s2fSCrTjhf
Highest Paid Employee / Head of MO / RP	Title	Total Compensation
Sharon Raimo	Chief Executive Officer	\$243,452
Services Provided	FY16 Payment	% of School Revenue
Management Services	\$17,261,166	100%
Total	\$17,261,166	100%

DC PCSB Comments

St. Coletta of Greater Washington, Inc. (SCGW) provides facilities, equipment, personnel, financial management, operating services, and supplies to the School.

The School pays SCGW a fee equal to the revenue and support of the School.

In 2016, the School paid SCGW a fee for management services of \$17.2M.

Please note that the highest paid employee above was taken from the most recent 990 available at the time this report was produced.

To access the Consolidated Financial Statements of SCGW for the year ending June 30, 2016, please use the following link: https://www.stcoletta.org/downloads/AuditedFinancialStatements_63016.pdf

School Comments