






# DC Scholars PCS

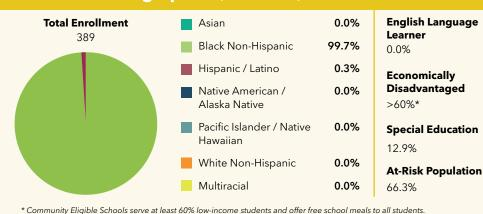
5601 East Capitol Street SE 202-559-6138 Washington, DC 20019 www.dcscholars.org



### School Profile (2015-16)

<b>Board Chair</b> Mieka Wick	<b>Executive Director</b> Lars Beck	Grades Served
		Current Grades Future Grades
Principal	First School Year	PK3 PK4 K 1
Rebecca Crouch	2012-13	2 3 4 5
		6 Ø 7 Ø 8 O 9
		10 11 12 Adult Ed

### **Student Demographics (2014-15)**



## **Score Explanations**

For schools serving pre-kindergarten (PK) through 8th grades, DC PCSB has implemented a new

Early Childhood/Elementary School/Middle School Performance Management

Framework (PMF) to assess academic performance school-wide. The framework now includes data for students in all grades at the school for multiple measures.

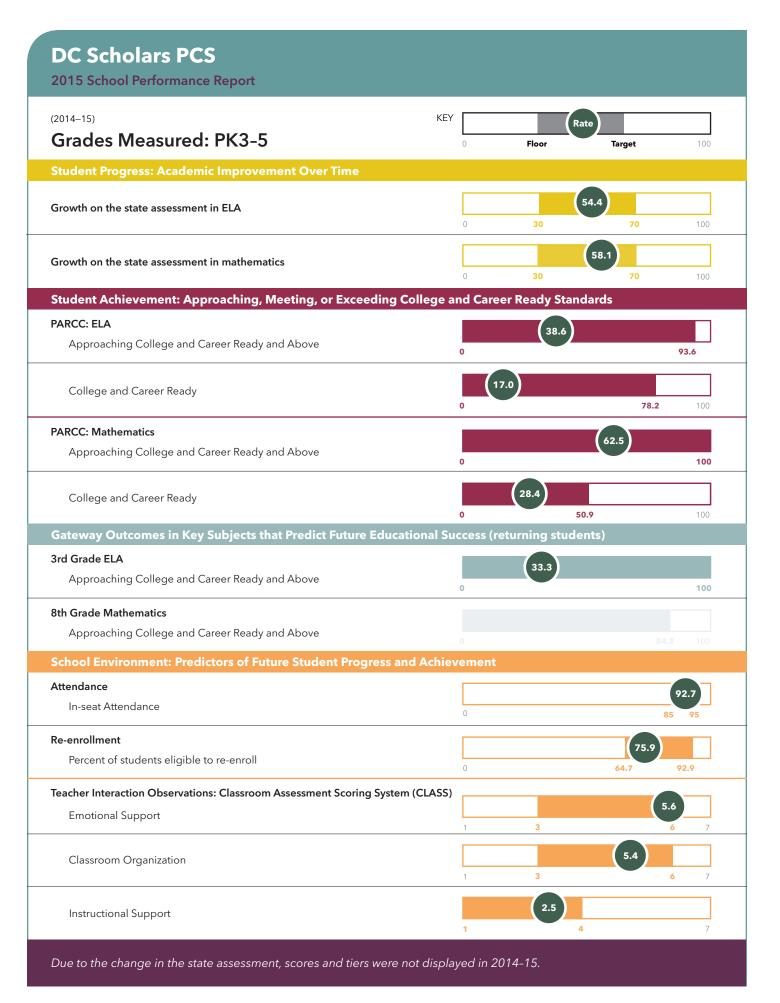
Starting in the spring of 2015, all students in grades 3 and higher, participated in the Partnership for Assessment of Readiness for College and Careers (PARCC).

\* Due to the change in the state assessment, scores and tiers were not displayed in 2014–15.

#### A Note from the School

DC Scholars PCS prepares students to attend and succeed academically in high school and college by providing them with a foundation of life skills required to become productive members of their communities. Opened in 2013 as a PK-3 new-start public charter school in DC's Ward 7, DC Scholars now serves grades PK3-6 while sustaining strong academic achievement. Our school not only delivers rigorous instruction, but also serves as a community of joy where our students thrive, and it embeds the expectation that scholars can, and will, achieve academic success.

1



#### **DC Scholars PCS 2015 School Performance Report** (2014–15) KEY **Grades Measured: PK3-5** Floor Target 100 **Early Childhood Student Outcomes on School-Selected Assessments** PK Pre-Literacy: Every Child Ready (ECR) 80.4 Percent of students who met or exceeded the publisher's expectations for growth or achievement at the end of the year 100 60 PK Math: Every Child Ready (ECR) Percent of students who met or exceeded the publisher's expectations for growth or achievement at the end of the year 0 60 PK Social Emotional Learning: Positive Behavior Rating Scale (PBRS) 0.0 Percent of students who met or exceeded the publisher's expectations for growth or achievement at the end of the year 100 60 K-2 Reading: AIMSweb™ Percent of students who met or exceeded the publisher's expectations for achievement at the end of the year 0 30 100 K-2 Math: AIMSweb™ 67.3 Percent of students who met or exceeded the publisher's expectations for achievement at the end of the year

30

100